SOUTHWEST FLORIDA WATER MANAGEMENT DISTRICT



Environmental Resource Permit eCompliance External User's Guide

Revision Chronology		Review Date	11/23/2016	
		Assigned Reviewer	E. Worthington	
Document ID	Effective Date	Reason for Change		
v.1	4/10/2014	Initial Creation-	Initial Creation-	
v.1.1	7/7/2014	Revision to include sub	Revision to include submittals that may not be submitted online.	
v.1.2	11/15/2014	Revision to include map link, O&M Entity and Eng./Consultant Search and multiple comment identifier.		
V2	4/28/2016	Updated screenshots to correlate with WMIS 2.9 – E. Worthington		
V2.1	11/23/2016	Revision to include onli	ne submittal of Manifest and Proof of Publication	

TABLE OF CONTENTS

Quick Reference	1
Introduction	2
Create an Account	3
Important Note When Registering	7
Start a Submittal	7
Find Project Screen	9
Permit Condition Review Screen	11
Operation & Maint. Inspection Tab	12
Construction Tracking Tab	12
Condition Tracking Tab	13
Environmental Monitoring Tab	13
Submittals and Attachments	14
NEW Feature: Proof of Publication Submittal Type	17
Confirmation and Manifest	20
Generate a Manifest	21
Manifest Online Submittal	24
Viewing Past Submittals	27
Manifest Online Upload	32

i	ERP eCompliance External User's Guide		11/23/2016
Document ID v2.1			

QUICK REFERENCE



INTRODUCTION

The Southwest Florida Water Management District (District) is authorized by Part IV of Chapter 373, Florida Statutes, to issue Environmental Resource Permits (ERPs) for the construction, operation, alteration, abandonment, or removal of any surface water management system (SWMS). A SWMS may include retention areas, drainage swales, detention ponds, and wetland areas. Most of the District's ERPs require certain forms and other information be submitted to ensure compliance with the conditions of the permit. Since these permits are tied to specific parcels of land, a new owner of a parcel covered by a permit becomes responsible for complying with that permit. You may use this portal to search for a permit and submit the required information electronically. If you are not sure which documents are required for a permit, please use the <u>ERP Search tool</u> to view a copy of a permit and its conditions. (Please note that some older permits are not yet available for online viewing, and those permits would need to be obtained from our public records department.)

Much of this information can be submitted online, using the District's ePermitting system. The following compliance submittals may be completed using this system.

- Construction Commencement Notice
- Dewatering Plan
- Effluent Filtration
- Grass Carp
- HOA/POA/CDD Information
- Notification of Construction Engineer
- Performance/Wetland Monitoring Report
- Proof of Publication
- Sediment & Erosion Control Plan
- Sinkhole Evaluation and Repair
- Statement of Completion
- Statement of Inspection
- Transfer of Ownership
- Turbidity Report
- Water Quality/Level Report

Conservation Easement and Financial Responsibility Information may not be submitted online since the original documents are required.

Page 2 of 34	ERP eCompliance External User's Guide		011/23/2016
	Document ID v2.1		

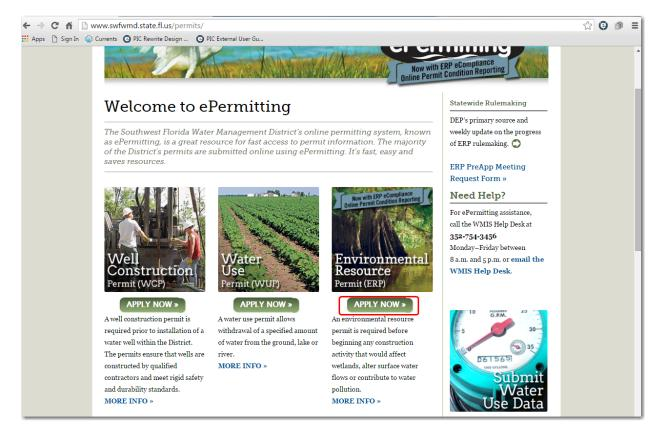
CREATE AN ACCOUNT

In order to submit compliance information for an Environmental Resource Permit through the Southwest Florida Water Management District's ePermitting portal you need to become a registered user. Follow the step-by-step guide to create an account.

1. Navigate to the District's ePermitting Portal at the following address:

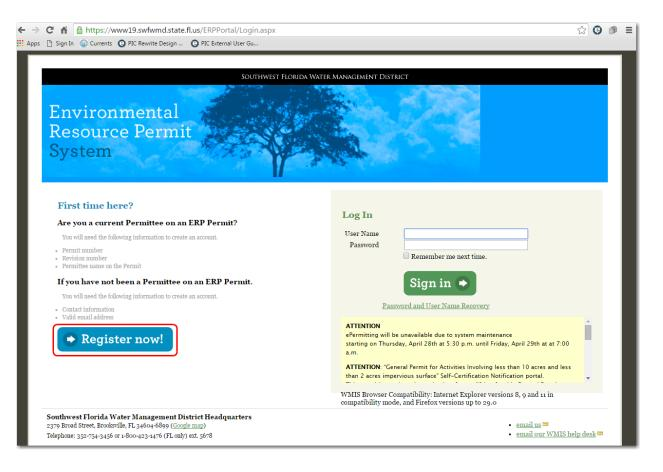
www.watermatters.org/permits

2. Select the 'Apply Now' button below the 'Environmental Resource Permit (ERP)' picture.




Page 3 of 34	ERP eCompliance External User's Guide		011/23/2016
Document ID v2.1			

3. The Environmental Resource Permit ePermitting portal will load. Click the 'Register Now' button.



Page 4 of 34	ERP eCompliance External User's Guide		011/23/2016
	Document ID v2.1		

Review the Electronic Transaction Agreement and select "I Agree" or "I Disagree". If you select "I Disagree", you will not be able to use the District's ePermitting system. Click 'Next'.



Page 5 of 34	ERP eCompliance External User's Guide	011/23/2016
	Document ID v2.1	

5. Enter the required information (*) and click 'Next'.

Environme	ntal Resource Permit System
count Inform	nation
count morn	
Party Type *	Individual 🗸
First Name*	Ima
Middle Initial	
Last Name *	Applicant
Address 1*	2379 Broad Street
Address 2	
City*	Brooksville
State *	FL 🗸
ZIP Code*	34604
Phone Number *	352 - 796 - 7211
Email*	epermitting@watermatters.org
Confirm Email*	epermitting@watermatters.org

6. The Login Information section will display. Enter a username and password. Passwords must be at least eight characters long. <u>Note:</u> Username and password are case sensitive.

Login Informatio	Login Information			
User Name *	ePermitting			
Password*	•••••			
Retype password *	•••••			

7. Click 'Save'.

You are now a Registered User.

Page 6 of 34	ERP eCompliance External User's Guide		011/23/2016
Document ID v2.1			

IMPORTANT NOTE WHEN REGISTERING

This account can be a personal account or a company account. Please note that the email address that is established with this account will be the recipient of all correspondence from the District.

For some entities, it may be beneficial to have all information routed through one account, with one particular email address for dispersion to the appropriate individuals. This type of account would need to be set up as an "Organization" account with the name and address of the Firm. By establishing a single log in for a company it may provide a single stop for all staff to access the applications. There would be a single log in and password for this account. For others, it may be more beneficial to have each individual establish their own account for their own projects.

START A SUBMITTAL

In order to submit compliance information online through the Southwest Florida Water Management District's ePermitting portal, follow the step-by-step guide provided below:

1. Navigate to the District's ePermitting Portal at the following address:

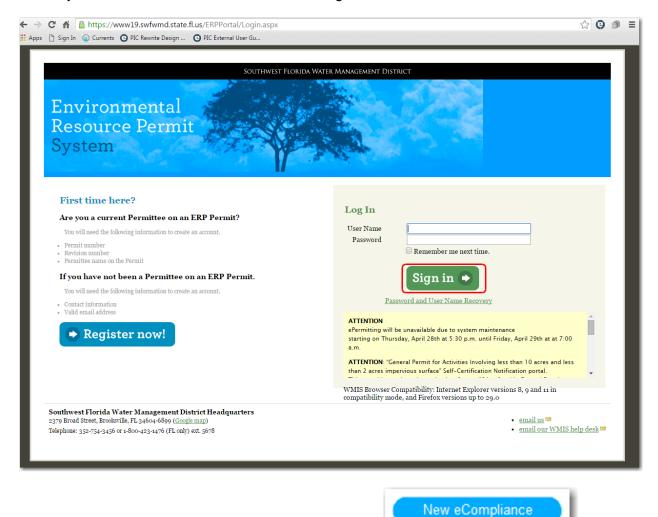
www.watermatters.org/permits

2. Select the 'Apply Now' button below the 'Environmental Resource Permit (ERP)' picture.



Page 7 of 34	ERP eCompliance External User's Guide		011/23/2016
	Document ID v2.1		

3. The Environmental Resource Permit ePermitting portal will load. Under Log In, enter your User Name and Password. Click 'Sign In'.



4. To begin a new compliance submittal, select the

Page 8 of 34	ERP eCompliance External User's Guide		011/23/2016
Document ID v2.1			

button.

FIND PROJECT SCREEN

This screen will display several options to identify the permit you wish to submit compliance information for. A user may search by:

- Project Name
- Permit and Revision Number
- ERP Application ID
- Permittee Name
- Operation & Maintenance Entity Name
- Engineer/Consultant Name
- 1. Select the appropriate "Search By" option. Enter the search information, then click the 'Search' button.

					Southwest Florida Water Management District			
Enviro	onmental Re	esource Per	mit System					
Welcome	New Application	View Applications	New eCompliance	View eCompliance	Your Account			
Find P	Find Project: After searching for projects, check one box in the left column before proceeding							
Search By	Project Name	-	Include in Search H	Results: All Status Typ	ves View Map			
Project Na	ame: Southwest Flor	ida						
Search								

<u>Note:</u> There is a 'View Map' link available. If you are only familiar with the project location, you can use this search tool to identify the associated permit number.

Page 9 of 34	ERP eCompliance External User's Guide		011/23/2016
	Document ID v2.1		

The results will display in a grid below the search criteria. Additional information for the permits may be viewed by clicking the Project Name; this will launch a new window with specific information for that permit available online for the public.

Environmental Resource Permit System												
Welcome	New A	Application N	view Applications	New eCom	pliance	View eC	compliance	Your Account				
Find Project: After searching for projects, check one box in the left column before proceeding												
bearch	By: Proje	ct Name	• Inc	clude in	Search l	Results:	All Status Types	• View	<u> Map</u>			
roject	Name:	Southwest Florida										
Searc Records	:h Returned: 1	.0	Click I	nere to s	ee addi the per		ails about					
Select	Application ID	ⁿ Project Name		Permit Number	Permit Rev Number	Status	County	Permit Issue Date	Permit Expiration Date	Permittee Name	0 & M	Engineer/Consultant
	16136	SOUTHWEST F	LORIDA BLOOD	6405	2	Approved	HILLSBOROUGH	03/29/1993	03/29/1996	Florida Dept Of Internal Impro Trust Fund	Vrs Realty Services	Joseph J. Motta, P.E Paulus, Sokolowski & Sartor, Inc
	20624	SOUTHWEST F	LORIDA BANK	8563	0	Deleted	CHARLOTTE	11/26/1990	11/26/1993	Southwest Florida Banks, Inc.	Southwest Florida Banks, Inc.	James C. Widman, P.E Charlotte Engineering and Surveying, Inc.
	27921	HOSPICE OF SO		12117	0	Deleted	MANATEE	05/05/1994	05/05/1997	Tidewell Hospice & Palliative Care, Inc.	Tidewell Hospice & Palliative Care, Inc.	Leonard J. Najjar, P.E ZNS Engineering, LLC
	31072	Hospice Of Sou Care Center Ea	<u>ithwest Florida -</u> <u>st</u>	13657	4	Approved	SARASOTA	04/19/1996	02/15/1999	Sarasota County Public Hospital Board	Sarasota County Public Hospital Board	Arthur W Altenderfer Pe AM Engineering, Incorporated
	37161	Farm Credit of - Admin Office	Southwest Florida Complex	16976	0	Approved	DESOTO	08/07/1997	08/07/2002	Farm Credit Of Southwest Florida	Eye Health Center o Florida	fPedro F Mora Pe Eds Engineers Inc
	684018	Children's Acad Southwest Flor	lemy of	23833	1	Approved	MANATEE	08/21/2013	08/21/2018	Children's Academy of Southwest Florida, Inc.	Children's Academy of Southwest Florida, Inc.	Marla M. Hough, P.E Hough Engineering, Inc.

2. Enable the checkbox by clicking it for the permit you would like to complete the eCompliance submittal for.

Select	Application ID	Project Name	Permit Number	Permit Rev Number	Status
	16136	<u>SOUTHWEST FLORIDA BLOOD</u> BLANK	6405	2	Approved
	20624	SOUTHWEST FLORIDA BANK	8563	0	Deleted
		nere to select the permit for eCompliance submittal	12117	0	Deleted
	31072	Hospice Of Southwest Florida Care Center East	13657	4	Approved
	37161	Farm Credit of Southwest Florida - Admin Office Complex	16976	0	Approved
	684018	<u>Children's Academy of</u> Southwest Florida	23833	1	Approved



3. Click the

button.

Page 10 of 34	ERP eCompliance External User's Guide		011/23/2016
	Document ID v2.1		

PERMIT CONDITION REVIEW SCREEN

This screen displays information specific to the permit selected. There are four tabs you can choose from to obtain additional permit information: Operation & Maint. Inspection, Construction Tracking, Condition Tracking and Environmental Monitoring.

View All Permit Details

link. The permit information

- available to the public online will display in a new window.
- 2. Select the Submittal Type after reviewing the information on this screen and click



1. Another available option is the

	SOUTHWEST FLORIDA WATER MANAGEMENT DIS	TRICT
Environmental Resource Permit Syste	em	
Welcome New Applications Thew Applications New eCompliance	View eCompliance Your Account	
Project Condition Review:		Help
lick this link to view the documents available for this permit. View the perm	it document for additional condition requirements.	The Project Condition Review screen displays the data stor effectivity of the subject permit. Please select th
Permit Number: 5894 Rev. 43 Project Name: The Villages of Sumler - Units 16, 20, 21		appropriate tab to view available compliance link to inform Select the "View All Permit Details" see more details about
Status: Approved		subject permit. To start an eCompliance submittal for this select the appropriate submittal type and then click the "Ne
Conservation Easement	11 Permit Details	button.
Operation & M Dewatering Flan Effluert Fitration Financia Responsibility Information	Tracking Environmental Monitoring	Please refer to the <u>eCompliance Guide</u> for a detailed explan the information presented on this screen.
Grass Carp HOA/POA/CDD Information Notific ation of Construction Engineer		If you are unsure of the submittal type that should be select please visit our website for additional information, or conta
Effective Date: Performance/Wetland Monitoring Report		ePermitting Help Desk at 352-754-3456 or
Treatment Syster Sinkhole Evaluation and Repair		WMISHelpDesk@watermatters.org ==
Inspection Interv Statement of Inspection Transfer of Ownership		
Turbidity Report Treatment Systet Water Quality/Level Report	1	
Inspection Interval a (months): 0		
Inspection Report District Due Date Received Date Treatment System Type Insy	pection Determination Deleted or Waived	1
11/18/1999 07/19/2000 ON-LINE RETENTION Accepted	Reports (Historical Records)	
11/18/2003 03/10/2004 ON-LINE RETENTION Accepted	Reports (Historical Records)	
11/18/2007 11/29/2007 ON-LINE RETENTION Sit	e Inspected/Accepted	
11/18/2011 11/14/2011 ON-LINE RETENTION Site	e Inspected/Accepted	
og/24/2015 03/27/2015 ON-LINE RETENTION Det	k Reviewed/Accepted	
03/27/2020 ON-LINE RETENTION		

Page 11 of 34	ERP eCompliance Exte	011/23/2016	
	Document ID v2.1		

OPERATION & MAINT. INSPECTION TAB

Field	Data Description
Effective Date	Date permit was transferred to operation OR the date the last
	SOI was received.
Treatment System Type 1	The first water quality treatment system for the site.
Inspection Interval 1	Time between inspections in months for the first water quality
(months)	treatment system
Treatment System Type 2	The second water quality treatment system for the site.
Inspection Interval 2	Time between inspections in months for the second water
(months)	quality treatment system
Inspection Report Due	Date the Statement of Inspection is due
Date	
District Received Date	Date the Statement of Inspection was received by the District
Treatment System Type	The water quality treatment system the report is due/received
	for
Inspection Determination	Populated once a received report is approved by the District
Deleted or Waived	Populated with a D or W to void that report requirement

CONSTRUCTION TRACKING TAB

Field	Data Description
Construction Started	Date provided by external customer that construction started
Date	OR the date District staff completed its construction inspection.
Construction Completed	Date provided by external customer or District staff from
Date	inspection
Statement of Completion	Date the District Received the As-Built the SOC
/ As-Built Received Date	
s-Built Inspected by	Date the District inspected the project
District Date	
Transfer to Operation	The date the project was transferred to operation
Date	
Construction	Indicates if construction requirements are required for this
Requirements	permit

Page 12 of 34	ERP eCompliance Exte	011/23/2016	
	Document ID v2.1		

CONDITION TRACKING TAB

Financial Responsibility Information (FRI)					
Field	Data Description				
FRI Required	Y/N indicates if FRI was part of permit				
FRI Type	Bond, escrow, etc				
FRI Amount	Amount in bond or escrow				
FRI Received Date	Date District Received final official version				
FRI Expiration Date	Date FRI expires				
FRI Release Date	Date District approved the release of the FRI Type				

Home Owners Association (HOA)/Property Owner Association (POA)/ Communit Development District (CDD) Information					
Field	Data Description				
HOA/POA/CDD Documents Required	Indicates if HOA/POA/CDD documents are required.				
HOA/POA/CDD Documents Received Date	Date final recorded HOA docs received by the District				
HOA/POA/CDD Documents Approved by District	Indicates if the HOA docs were approved by the Office of General Council; defaults to No.				

Conservation Easement Information					
Field Data Description					
Regulatory Easement	Regulatory Conservation Easement is required as a condition				
Required	on the permit				
Easement Received Date	Date the District received the final, approved easement				

ENVIRONMENTAL MONITORING TAB

Field	Data Description
Effective Date	Date the monitoring should start, normally close to the
	operation date
Interval (months)	Number of months within the reporting period
Duration months)	Number of months the monitoring is required for
Deleted/Waived	If populated with D or W, the reporting series is not required
Monitoring Type	the type of monitoring to be done
Report Type	type of report District is expecting
Report Due Date	Date report is due to the District
Received Date	Date the report was received by the District
Accepted/Not Accepted	Indicates if the District approved the report
Deleted/Waived	If populated with a D or W, the specific report is not required

Page 13 of 34	ERP eCompliance External User's Guide		011/23/2016
	Document ID v2.1		

SUBMITTALS AND ATTACHMENTS

377

The attachments page allows the user to upload documents or comments for the submittal. Depending on the submittal type, different attachments are suggested.

Attachments indicated with a A are suggested in order to complete the review of the
submittal. All documents are optional, however, at least one document or comment must be
uploaded in order to submit.

The user may see a more detailed description of the document by placing the mouse cursor on top of the document name.

1. Use the drop down on the left to select the appropriate document type and click "Browse" to locate the document. Once the file is selected, click "Add Document".

Welcome New Application	View Applications	New eCompliance	View eCompliance	Your Account	Logout	Ł
Dewatering Plan					Legend	
Permit Number: 13657 Rev: 4					Document has been uploaded	
Project Name: Hospice Of Southwes	t Florida - Care Ce	nter East Stati	us: Approved		Applicable document upload	
					Optional Attachment	
Document Attachment(s The right side of the window displays	-		1.1		Attachments	
The egit side of the window usplays ffyou are unsure which documents ar Help Desk at 352-754-3456 or <u>WMISI</u> To complete the eCompliance submitt	e needed, please vi IelpDesk@waterm	sit our website for ac atters.org ≌.	Iditional information,	or contact the ePermitting	Reports-Other	
Document Type:					Aerials	
To upload a file, select the document t button to locate the file on your comp button, click the Add Document butto	ype you are upload ater, then click Op on and the files will	ling from the drop-d m. The file name wil display in the Uplo	lown menu. Click the H l display next to the Br aded Attachments sect	rowse ion below.	 Drainage Calculation Field Investigation Report 	
	•	Choose File N	o file chosen		Forms-Other General Correspondence	
• Add Document			J		HOA/POA/CDD Information	
					Mitigation Bank Ledger	
					Mitigation Completion Report	
Comments:				h	Mitigation Financial Responsibility Report	
O Add Comment					Mitigation Monitoring Reports	
					Photographs	
Uploaded Attachments:					Plans	
Action Docur	nent Type		<u>Title</u>		Previous District Information	
					Proof of Legal Property Control	
					Request to Transfer	
					Statement of Completion	
					Statement of Inspection	

Page 14 of 34	ERP eCompliance External User's Guide		011/23/2016
	Document ID v2.1		

Once the document has been uploaded, the document will appear under the 'Uploaded Attachments' section and will be indicated as satisfied by a

C n https://w	wwwmwmis02a.swfwmd.s	tate.fl.us/ERPPorta	l/PostPermit/Subn	nitEcomplianceDocu	uments.aspx?	AppId=31072&subtyp=DWP&subtypId=	Θ
🗋 Sign In 🏾 🕥 Currents	O PIC Rewrite Design O P	IC External User Gu					
Welcome New App	lication View Applications	New eCompliance	View eCompliance	Your Account		Logout	
Dewatering P	lan				Le	gend	
Permit Number: 13657	Rev: 4					Document has been uploaded	
Project Name: Hospice Of Southwest Florida - Care Center East Status: Approved					Applicable document upload		
					Optional Attachment		
Document Atta							
The right side of the win If you are unsure which Help Desk at 352-754-3.	dow displays a list of documen documents are needed, please v 456 or <u>WMISHelpDesk@water</u>	ts that you may use to risit our website for ado natters.org ≌.	complete your eComp ditional information,	pliance submittal. or contact the ePermitti	ing Att	tachments	
	iance submittal, please select t				Ľ	Reports-Other	
					9	Additional Construction Information	
Document Type					4	Aerials	
To upload a file, select the document type you are uploading from the drop-down menu. Click the Browse button to locate the file on your computer, then click Open. The file name will display next to the Browse button, click the Add Document button and the files will display in the Uploaded Attachments section below.				Drainage Calculation			
						Field Investigation Report	
		Choose File No	o file chosen		<	Forms-Other	
					4	General Correspondence	
Add Document					4	HOA/POA/CDD Information	
					<	Mitigation Bank Ledger	
					4	Mitigation Completion Report	
Comments:				11	<	Mitigation Financial Responsibility Report	
O Add Comment					4	Mitigation Monitoring Reports	
					4	Photographs	
Uploaded Attac	hments:					Plans	
-	cument Type	<u>Title</u>				Previous District Information	
× Re	ports-Other	ERP eCompliance	External Users Guid	e		Proof of Legal Property Control	
						Request to Transfer	
						Statement of Completion	

Page 15 of 34	ERP eCompliance External User's Guide		011/23/2016
	Document ID v2.1		

If a document is uploaded erroneously, click the "Delete" Action to remove it and upload a different document.

C ↑ B https://www.mwis02a.swfwmd.state.fl.us/ERPPortal/PostPerm Sign In C urrents PIC Rewrite Design Y Sign In C urrents Sign In C urrents	rmit/SubmitEcomplianceDocuments.aspx?AppId=31072&subtyp=DWP&subtypId=☆ 🛛 🤤
Welcome New Application View Applications New eCompliance View eCom	ompliance Your Account Logout
Dewatering Plan	Legend
Permit Number: 13657 Rev: 4	Document has been uploaded
Project Name: Hospice Of Southwest Florida - Care Center East Status: Approved	ed Applicable document upload
Document Attachment(s):	Optional Attachment
The right side of the window displays a list of documents that you may use to complete yo	your eCompliance submittal.
If you are unsure which documents are needed, please visit our website for additional infor Help Desk at 352-754-3456 or <u>WMISHelpDesk@watermatters.org</u> ^{GA} .	∇
To complete the eCompliance submittal, please select the "Submit" button.	Reports-Other
Document Type:	Additional Construction Information
To upload a file, select the document type you are uploading from the drop-down menu. C	. Click the Browse
button to locate the file on your computer, then click Open. The file name will display next button, click the Add Document button and the files will display in the Uploaded Attachm	
	Field Investigation Report
Choose File No file chosen	en Forms-Other
ADD DOCUMENT	General Correspondence
	HOA/POA/CDD Information
	Mitigation Bank Ledger
	Mitigation Completion Report
Comments:	Mitigation Financial Responsibility Report
G Add Comment	Mitigation Monitoring Reports
Uploaded Attachments:	Photographs
Action Document Type Title	Plans
X Reports-Other ERP eCompliance External Use	Previous District Information
	Proof of Legal Property Control
	Kequest to 1 ransfer
	Statement of Completion

If the user would like to provide a comment instead of or in addition to documents, the user should type text in the Comments box, then click the 'Add Comment' button. Multiple comments are able to be made for submittals and each comment will be labeled with a unique identifier at the end of the "Title".

Comments:		A •
	comment	
Upioade	d Attachments:	
Action	Document Type	Title
-		Title Comment_PN_16976_RN_0_000000264A

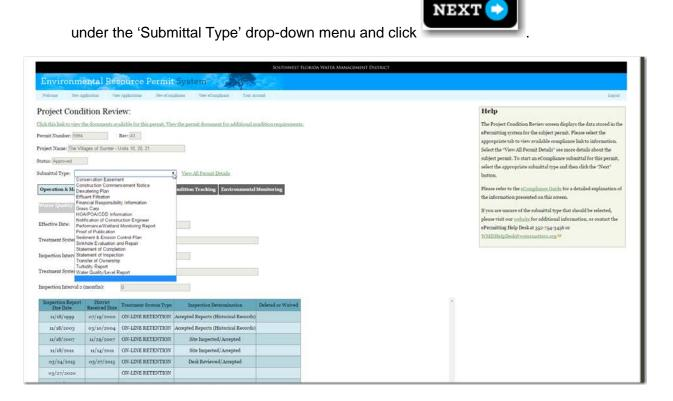
2. Click 'Finish' to submit this to the District.

Page 16 of 34	ERP eCompliance External User's Guide		011/23/2016
	Document ID v2.1		

NEW FEATURE: PROOF OF PUBLICATION SUBMITTAL AND DOCUMENT TYPE

Enhancements have been made so that the District's ePermitting system will offer Proof of Publication as a submittal and document type.

1. Once you have located your project in New eCompliance, select 'Proof of Publication'



Page 17 of 34	ERP eCompliance External User's Guide		011/23/2016
	Document ID v2.1		

2. Use the drop down on the left to select 'Proof of Publication' document type and click "Browse" to locate the document. Once the file is selected, click "Add Document".

Southwest Florida Water Manage	MENT DISTRICT	
Environmental Resource Permit System		
Welcome New Application View Applications New eCompliance View eCompliance Tour Account		Logost
Proof of Publication	Legend	
termit Number: 5994 Rev: 43	V Document has been uploaded	
roject Name: The Villages of Sumter - Units 18, 20, 21 Status: Approved	Applicable document upload	
	Optional Attachment	
Document Attachment(s):		
he right side of the window displays a list of documents that you may use to complete your eCompliance submittal you are unsure which documents are needed, please visit our website for additional information, or contact the ePermitting	Attachments	
elep Desk at 355~754-3456 or WMISHelpDesk&watemaatters.org 🥯	Proof of Publication	
o complete the «Compliance submittal, please select the "Submit" button.	Additional Construction Information	
bocument Type:		
upload a file, select the document type you are uploading from the drop-down menu. Click the Browse	ARTALS	
o upload a file, select the document type you are uploading from the drop-down mean. Click the Browse atten to locate the file on your computer, then click Open. The file name will display next to the Browse itsun, click the Add Document buttom and the Elsen suld display in the Hjoladed Attachmeens extino below.	Drainage Calculation	
	Field Investigation Report	
roof of Publication Choose File No file chosen	Forms-Other	
O ADD DOCUMENT	General Correspondence	
C RED DOCUMENT	HOA/POA/CDD Information	
	Attigation Bank Lodger	
	Mitigation Completion Report	
omments:	A Mitigation Financial Responsibility Report	
	A Mitigation Monitoring Reports	
O Add Comment	Photographs	
	Photographs	
ploaded Attachments: ction Document Type Title	♥ plans	
ction Decument Type Title	Previous District Information	
	Proof of Legal Property Control	
	Proof of Publication	
	4	

Once the document has been uploaded, the document will appear under the 'Uploaded Attachments' section.

Page 18 of 34	ERP eCompliance External User's Guide		011/23/2016
	Document ID v2.1		

If a document is uploaded erroneously, click the "Delete" Action to remove it and upload a different document.

Southwest Florida Water Manages	IENT DISTRICT
Environmental Resource Permit System	
Welcome New Application View Applications New eCompliance View eCompliance View Account	Legou
Proof of Publication	
	Legend
Permit Number: 5994 Rev: 43	Document has been uploaded
Project Name: The Villages of Sumter - Units 18, 20, 21 Status: Approved	VApplicable document upload
Document Attachment(s):	Optional Attachment
	Attachments
The right side of the vindow displays a list of documents that you may use to complete your 4 Compliance submittal. If you are unsure which documents are needed, please visit our velokite for additional information, or contact the ePermitting. Help Denks at 32-374-436 or WilkBild plackinkwaturatics.org	
To complete the eCompliance submittal, please select the "Submit" button.	Proof of Publication
	Additional Construction Information
Document Type:	Aerials
To upload a file, select the document type you are uploading from the drop-dorm menu. Click the Browne button to locate the file on your computer, then click Open. The Bin name will display next to the Browne button, click the Add Document button and the file will display in the Uploaded AttAthemets section biow.	Drainage Calculation
burton, circk the Auto Document outron and the mes win display in the opposited Attachments section below.	Tield Investigation Report
Choose File No file chosen	✓ Forms-Other
	General Correspondence
O ADD DOCUMENT	HOA/POA/CDD Information
	Mitigation Bank Ledner
	A Mitigation Completion Report
Comments	Mitigation Financial Responsibility Report
	A Mitigation Monitoring Reports
Add Comment	A Photographs
Uploaded Attachments:	Photographs Plans
Action Document Type Title	4
Proof of Publication List of queues to check for an daily basis	Provides positive and mandel
The second	Proof of Legal Property Control
	Proof of Publication

If the user would like to provide a comment instead of or in addition to documents, the user should type text in the Comments box, then click the 'Add Comment' button. Multiple comments are able to be made for submittals and each comment will be labeled with a unique identifier at the end of the "Title".

Comments:		×
🗿 Add C	Comment	
Inlanda	1	
-	d Attachments:	Title
Action	Contraction of the second seco	Title Comment_PN_16976_RN_0_000000264A

3. Click 'Finish' to submit this to the District.

Page 19 of 34	ERP eCompliance External User's Guide		011/23/2016
	Document ID v2.1		

CONFIRMATION AND MANIFEST

Once the 'Finish' button is clicked, the submittal is sent to the District and is considered received based on business days/hours. An email will be sent to the email address associated with the ePermitting account containing the confirmation information.

⊢ →	🔿 😋 🖌 🖹 https://www.mwmis02a.swfwmd.state.fl.us/ERPPortal/PostPermit/SubmittalComplete.aspx?submittalType=DWP&submittalTypeId=3&erpAppIc 🏠 🤨 🥬 🗄							
Apps	pps 🚹 Sign In 💊 Currents 🧿 PIC Rewrite Design 🧿 PIC External User Gu							
Г	Southwest Florida Water Management District							
	Environmental Resource Permit System							
	Welcome	New Application	View Applications	New eCompliance	View eCompliance	Your Account		Logout
	Your eCompliance submission has been received. Your confirmation number is 0000007982 and it was submitted for Permit 13657 Revision 4.							
	-					ease contact us by ema ir expectations, we hop	il at <u>WMISHelpDesk@watermatters.org</u> . e you will let us know.	
	Sincerely, SWFWMD Permitting Online Services							
	Southwest Florida Water Management District Headquarters 2379 Broad Street, Brooksville, FL 34604-6899 (Geogle map) Telephone: 352-754-3456 or 1-800-423-1476 (FL only) ext. 5678 • email our WMIS help desk • email our WMIS help desk •						<u>) desk</u> ⊠	

Page 20 of 34	ERP eCompliance External User's Guide		011/23/2016
	Document ID v2.1		

GENERATE A MANIFEST

Once the submittal is submitted, there are certain documents that require signature and seal from a registered professional. In order to meet the requirements, a 'Manifest' document will need to be generated, signed and sealed, and delivered to the District.



The following window will open:

Document Manifest			
Type of Professional Professional Engineer	rofessional's Name License #		
Document Type	Title	Date	Add to Manifest
Reports-Other	ERP eCompliance External Users Guide	4/29/2016	
Generate Manifest Close			

2. Select the type of professional, enter the professional's name and license number. Enable the checkmark in the 'Add to Manifest' column for the documents that should be signed/sealed under this license.

Document Manifest			
ype of Professional Professional Engineer	Professional's Name Eryn Worthington	License # 123456	I
Document Type	Title	Date	Add to Manifest
Reports-Other	ERP eCompliance External Users Guide	e 4/29/2016	
			I
Generate Manifest Close			
	ompliance External User's Gu	uide	011/23/201
	ompliance External User's Gu	ıide	011/23/201
1	ype of Professional Professional Engineer Document Type	Type of Professional Professional Engineer 	ype of Professional Professional Engineer • Professional's Name Eryn Worthington License # 123456 Date Document Type Title Date

		Generate Manifest	
3.	Click the		button.

The Manifest Document will populate with an encrypted code for the specific documents sealed.

Print		Send Manifest to District Close					
	SOUTHWEST FLORIDA WATER MANAGEMENT DISTRICT Environmental Resource Permit System Environmental Resource Permitting Engineer Electronic Signature File						
Permit.Rev eCompliance Confir ERP Application Ide Project Name Transaction Date Professional Enginee	ntification Number r	5994.43 0000010060 15339 The Villages of Sumter - Units 18, 20, 21 Wednesday, November 23, 2016 Eryn Worthington					
Professional License The following docume		123456 ed to the Southwest Florida Water Management District					
1. Title Description Key	Statement of Com	heck for on daily basis pletion 28EF9E4B833C466259175C					
		Signature Date Professional Seal					
		For online submittals, please submit the manifest to the District via online upload or US postal mail to: Southwest Florida Water Management District Regulation Division 7601 US Highway 301 Tampa, FL 33637-6759					

4. Print the Manifest. <u>Note:</u> Leave this page if immediately submitting the Manifest via online upload.

Page 22 of 34	ERP eCompliance External User's Guide		011/23/2016
	Document ID v2.1		

5. Sign and seal the Manifest and submit to the Southwest Florida Water Management District via online upload or U.S. Postal mail to:

Southwest Florida Water Management District
Regulation Division
7601 US Highway 301
Tampa, FL 33637-6759

This process can be repeated numerous times to generate multiple Manifest documents for multiple professionals to sign and seal.

If the user missed creating the Manifest document, log back into the account and click the 'View eCompliance' button. Click the 'Documents' link next to the submittal, which will allow the user to create another Manifest.

				Southwest Florida W	VATER MANAG	gement District		
Environ	mental	Resou	rce Per	mit System	A Star			
Welcome Ne	w Application	View Applica	ations Ne	w eCompliance View eComplia	nce Your	Account		Logou
iew eCom	pliance							
eCompliance	Search P	roject Name	•			search		
			de that have be	en submitted using the Environme	untal Posourca B	armit Sustam		
		-	us mat nave be	en submitted using me Environme.	inai Resource F	ermit System.		
Results (131	records found	1)						
					<u>Submittal</u> <u>Type Code</u>		Submitted	
<u>Conf #</u>	<u>Permit #</u>	<u>Revision #</u>	<u>Status</u>	Submittal Type	Id	Project Name	<u>Date</u>	Actions
0000007982	13657	4	Submitted	Dewatering Plan		Hospice Of Southwest Florida - Care Center East	t 4/29/2016	<u>Documents</u>
0000007981	16976	0	Submitted	Dewatering Plan		Farm Credit of Southwest Florida - Admin Office Complex		Documents
0000006318	20500	0	Submitted	Statement of Inspection		Southern Ridge Subdivision	12/14/2015	Documents
0000006317	9070	1	Submitted	Statement of Inspection		Our Lady of Guadalupe	12/14/2015	Documents
0000006316	9070	0	Submitted	Statement of Inspection		Our Lady of Guadalupe	12/14/2015	Documents
0000006315	34873	0	Submitted	Statement of Completion		Dollar General - Webster	12/14/2015	Documents
0000006314	34873	0	Submitted	Transfer of Ownership		Dollar General - Webster	12/14/2015	Documents
0000004562	2544	11	Submitted	Statement of Completion		Lake Ridge Trust - Boardwalk Expansion	8/10/2015	Documents
0000004561	19003	24	Submitted	Statement of Completion		US-41 Weir Replacements and Elmira Blvd Crossing	8/10/2015	Documents
0000004560	2544	9	Submitted	Statement of Completion		Lake Ridge Trust - Boardwalk	8/10/2015	Documents
000003512 <u>Continue</u>	1058	41	Draft	Construction Commencement Notice		Wawa - Gandy & Grand		Cancel
	4844	1	Draft	Effluent Filtration		Circle K Store #7073 (70th Street)		<u>Cancel</u>
0000000516 <u>Continue</u>								

Page 23 of 34	ERP eCompliance Exte	ernal User's Guide	011/23/2016
	Document ID v2.1		

MANIFEST ONLINE SUBMITTAL

 Once the Manifest has been signed and sealed, access the Manifest through 'New eCompliance' button (outlined in '<u>Submittals and Attachments'</u> section) or 'View eCompliance' button (outlined in '<u>Viewing Past Submittals'</u> section) and click on 'Send Manifest to District' button.

Print	C	Send Manifest to District Close
Environme		et Florida Water Management District
Environmental Permit.Rev eCompliance Confirm ERP Application Ider Project Name Transaction Date	nation Number	mitting Engineer Electronic Signature File 5994.43 0000010060 15339 The Villages of Sumter - Units 18, 20, 21 Wednesday, November 23, 2016
Professional Engineer		Eryn Worthington 123456
		ed to the Southwest Florida Water Management District
1. Title Description Key	Statement of Com	heck for on daily basis pletion 128EF9E4B833C466259175C
		Signature Date Professional Seal
		For online submittals, please submit the manifest to the District via online upload or US postal mail to: Southwest Florida Water Management District Regulation Division 7601 US Highway 301 Tampa, FL 33637-6759

Page 24 of 34	ERP eCompliance Exte	ernal User's Guide	011/23/2016
	Document ID v2.1		

2. Click on 'Choose File' and locate the Manifest document on your personal computer.



The title of the Manifest document will display next to the 'Choose File' button.

3. Click on 'Submit to District' button to submit the Manifest.

Southwest Realize Water Management District	
ed Signed and Sealed Manifest to District	
Rule 61615-23.003 'Procedures for Signing and Sealing Electronically Transmitted Plans, Specifications, Reports or Other Documents' for details on mitting a signed manifest to the District. (click on the below link to view the details of this rule)	
k here for details of this rule	
upload a file, select the document you are uploading. Click the Browse button to locate the file on your computer, then click Open. The file name will display to the Browse button. To submit the document to the District select "Add Document".	
cose File List of queues to cher on daily basis pdf	
kent to Distict.)	
BRCK	
—	
outhwest Florida Water Management District Headquarters 79 Broad Street, Brodewille, FL 34604-6809 (Conde map)	🔹 email us 🗯
lephone: 332-734-3456 or 1-800-423-1476 (FL only) ext. 5678	 email.our WMIS help des

Page 25 of 34	ERP eCompliance Exte	ernal User's Guide	011/23/2016
	Document ID v2.1		

A confirmation page of your submittal will display.

SOUTHWEST FLORIDA WATER MANAGEMENT DISTRICT	
Environmental Resource Permit System	
Weining Stor Applications Ware Applications Store Compliance Ware Compliance True Account Preview Applications Endor	Logent
Your eCompliance submission has been received. Your confirmation number is 0000010051 and it was submitted for Permit 5994 Revision 43.	
If you have any questions about our ePermitting services or your submission please contact us by email at <u>WMISHelpDesk@wwtermatters.org</u> .	
At SWFWMD, we've made a commitment to service. If we're not fiving up to your expectations, we hope you will let us know.	
Sincerely, SWEVMID Permitting Online Services	
Southwest Florida Water Management District Headquarters 23% Eroad Street, Rookerlik, FL 346046869 (Ecode mag)	• email as 🚥
Telephaner 332-734-9449 er 1-800-423-4476 (FL-uub) ett. 3678	• email our WMIS help deak ==

Page 26 of 34	ERP eCompliance Exte	ernal User's Guide	011/23/2016
	Document ID v2.1		

VIEWING PAST SUBMITTALS

1. Return to the 'Welcome' screen by logging in or clicking the 'Welcome' button at the top of the screen.



A list of submittals started or submitted by the registered user will be displayed.

				Southwest Florida V	VATER MANAG	gement District		
Environ	mental	Resour	ce Peri	mit System	a shin			
Welcome Ne	ew Application	View Applica	itions Nev	w eCompliance View eComplia	ance Your	Account		Logout
/iew eCom	pliance							
eCompliance	Search Pr	roject Name	•			search		
Note: Search resu	ults found will o	nly contain recor	ds that have bee	en submitted using the Environme	antal Resource P	ermit System.		
Results (131	records found							
icours (131	ccorus round	~			Colorited.			
					<u>Submittal</u> <u>Type Code</u>		Submitted	
<u>Conf #</u> 0000007982	Permit #	<u>Revision #</u>	<u>Status</u> Submitted	Submittal Type Dewatering Plan	10	<u>Project Name</u> Hospice Of Southwest Florida - Care Center E	Date	Actions Documents
000000/982	13657	4	Submitted	Dewatering Plan		Farm Credit of Southwest Florida - Admin Off		Documents
0000007981	16976	0	Submitted	Dewatering Plan		Complex		Documents
0000006318	20500	0	Submitted	Statement of Inspection		Southern Ridge Subdivision	12/14/2015	Documents
0000006317	9070	1	Submitted	Statement of Inspection		Our Lady of Guadalupe	12/14/2015	Documents
000006316	9070	0	Submitted	Statement of Inspection		Our Lady of Guadalupe	12/14/2015	Documents
	34873	0	Submitted	Statement of Completion		Dollar General - Webster	12/14/2015	Documents
0000006315	34873	0	Submitted	Transfer of Ownership		Dollar General - Webster	12/14/2015	Documents
0000006315	0544	11	Submitted	Statement of Completion		Lake Ridge Trust - Boardwalk Expansion	8/10/2015	Documents
	2544					US-41 Weir Replacements and Elmira Blvd Crossing	8/10/2015	Documents
0000006314	2544 19003	24	Submitted	Statement of Completion		Crossing		
0000006314		24 9	Submitted Submitted	Statement of Completion Statement of Completion		Lake Ridge Trust - Boardwalk	8/10/2015	Documents
0000006314 0000004562 0000004561	19003			-		5	8/10/2015	<u>Documents</u> <u>Cancel</u>
0000006314 0000004562 0000004561 0000004560	19003 2544 1058	9	Submitted	Statement of Completion Construction		Lake Ridge Trust - Boardwalk	8/10/2015	

The submittal shown as "Draft" above has not been submitted to the District for review and can be continued or cancelled (deleted) at any time.

Page 27 of 34	ERP eCompliance Exte	ernal User's Guide	011/23/2016
	Document ID v2.1		

3. Click the 'Documents' link to generate a new manifest or determine if the submittal was applied to a different permit number.

Sign In Cur				l. us /ErpPortal/PostPermit/E rnal User Gu		стеленири		22
				Southwest Florida W	ater Manac	gement District		
Inviron	montol	Posou	roo Por	mit System	Castle.			
JIIVII OIII.	memeal	Resou				9-50-7-50		
Welcome Ne	ew Application	View Applica	ations Ne	w eCompliance View eComplia	nce Your	Account		Logo
iew eCom	nliance							
iew ceom	phanee							
c l:	C 1 5		Ŧ			search		
Compliance								
Note: Search rest	ilts found will o	mly contain recor	rds that have be	en submitted using the Environme	ntal Resource P	ermit System.		
Results (13)	records found	1)						
					<u>Submittal</u> Type Code		Submitted	
<u>Conf #</u>	<u>Permit #</u>	<u>Revision #</u>	<u>Status</u>	<u>Submittal Type</u>	Id	Project Name	<u>Date</u>	Actions
0000007982	13657	4	Submitted	Dewatering Plan		Hospice Of Southwest Florida - Care Center Eas	t 4/29/2016	Documents
0000007981	16976	o	Submitted	Dewatering Plan		Farm Credit of Southwest Florida - Admin Office Complex		Documents
0000006318	20500	0	Submitted	Statement of Inspection		Southern Ridge Subdivision	12/14/2015	Documents
0000006317	9070	1	Submitted	Statement of Inspection		Our Lady of Guadalupe	12/14/2015	Documents
0000006316	9070	0	Submitted	Statement of Inspection		Our Lady of Guadalupe	12/14/2015	<u>Documents</u>
0000006315	34873	ο	Submitted	Statement of Completion		Dollar General - Webster	12/14/2015	Documents
0000006314	34873	o	Submitted	Transfer of Ownership		Dollar General - Webster	12/14/2015	Documents
0000004562	2544	11	Submitted	Statement of Completion		Lake Ridge Trust - Boardwalk Expansion	8/10/2015	Documents
	19003	24	Submitted	Statement of Completion		US-41 Weir Replacements and Elmira Blvd Crossing	8/10/2015	Documents
0000004561			Coloring 1			Lake Ridge Trust - Boardwalk	8/10/2015	Documents
	2544	9	Submitted	Statement of Completion				
0000004560	2544 1058	9	Draft	Construction Commencement Notice		Wawa - Gandy & Grand		<u>Cancel</u>
0000004561 0000004560 0000003512 <u>Continue</u>				Construction		Wawa - Gandy & Grand Circle K Store #7073 (70th Street)		<u>Cancel</u> <u>Cancel</u>

4. Click

🕒 Create Manifest Document

Page 28 of 34	ERP eCompliance External User's Guide	011/23/2016
	Document ID v2.1	

The following window will open:

Document Manifest					
Type of Professional Engineer Professional's Name License #					
Document Type	Title	Date	Add to Manifest		
Reports-Other	ERP eCompliance External Users Guide	4/29/2016			
Generate Manifest Close					

5. Select the type of professional, enter the professional's name and license number. Enable the checkmark in the "Add to Manifest" column for the documents that should be signed/sealed under this license.

pe of Professional Professional Engineer	Professional's Name Eryn Worthington License	# 123456	
ocument Type	Title	Date	Add to Manifest
eports-Other	ERP eCompliance External Users Guide	4/29/2016	

Page 29 of 34	ERP eCompliance External User's Guide		011/23/2016
	Document ID v2.1		

		Generate Manifest	
6.	Click the		button.

The Manifest Document will populate with an encrypted code for the specific documents sealed.

Print	C	Send Manifest to District Close
	ntal Resourc	e Permit System
Permit.Rev eCompliance Confir ERP Application Ide Project Name Transaction Date Professional Engine	mation Number ntification Number	5994.43 0000010060 15339 The Villages of Sumter - Units 18, 20, 21 Wednesday, November 23, 2016 Eryn Worthington
Professional License		123456
The following docum	ents have been submitte	d to the Southwest Florida Water Management District
1. Title Description Key	Statement of Comp	neck for on daily basis letion 28EF9E4B833C466259175C
		Signature Date Professional Seal
		For online submittals, please submit the manifest to the District via online upload or US postal mail to: Southwest Florida Water Management District Regulation Division 7601 US Highway 301 Tampa, FL 33637-6759

Page 30 of 34	ERP eCompliance External User's Guide		011/23/2016
	Document ID v2.1		

 Print the Manifest. <u>Note:</u> Leave this page if submitting the manifest via online upload. Sign and seal the Manifest and submit to the Southwest Florida Water Management District via online upload or U.S. Postal mail to:

Southwest Florida Water Management District
Regulation Division
7601 US Highway 301
Tampa, FL 33637-6759

This process can be repeated numerous times to generate multiple Manifest documents for multiple professionals to sign and seal.

If the user missed creating the Manifest document, log back into the account and click the 'View eCompliance' button. Click the 'Documents' link next to the submittal, which will allow the user to create another Manifest.

Sign In Cur		wmis02a.swi	wmd.state.fl	l.us/ErpPortal/PostPermit/E	Ecompliance	DraftSearch.aspx		23
olginali 🕤 dai	rents 🕒 PIC	Rewrite Design	. 🕒 PIC Exte	rnal User Gu				
				Southwest Florida W	VATER MANAG	Gement District		
-		D		Att Carton State	Sec.	Lett.		
LINVITON	mental	Resou	rce Per	mit System	and the			
Welcome N	ew Application	View Applica	ations Net	w eCompliance View eComplia	nce Your	Account		Logout
iew eCon	pliance							
eCompliance	e Search P	roject Name	•			search		
Note: Search res	ults found will o	only contain recor	ds that have be	en submitted using the Environme	ntal Resource P	ermit System.		
Results (13)	records found	1)						
(13)	CCOT do To lin	~/			0-1			
					<u>Submittal</u> <u>Type Code</u>		Submitted	
Conf #	<u>Permit #</u>	<u>Revision #</u>	<u>Status</u>	Submittal Type	<u>Id</u>	Project Name	<u>Date</u>	Actions
0000007982	13657	4	Submitted	Dewatering Plan		Hospice Of Southwest Florida - Care Center Eas	t 4/29/2016	<u>Documents</u>
						Farm Coodit of Conthenant Florida Admin Office	-	
0000007981	16976	0	Submitted	Dewatering Plan		Farm Credit of Southwest Florida - Admin Office Complex		Documents
0000007981 0000006318	16976 20500	0	Submitted Submitted	Dewatering Plan Statement of Inspection			4/29/2016	Documents Documents
				-		Complex	4/29/2016 12/14/2015	
0000006318	20500	0	Submitted	Statement of Inspection		Complex Southern Ridge Subdivision	4/29/2016 12/14/2015 12/14/2015	Documents
0000006318	20500 9070	0	Submitted Submitted	Statement of Inspection Statement of Inspection		Complex Southern Ridge Subdivision Our Lady of Guadalupe	4/29/2016 12/14/2015 12/14/2015 12/14/2015	Documents Documents
0000006318 0000006317 0000006316	20500 9070 9070	0 1 0	Submitted Submitted Submitted	Statement of Inspection Statement of Inspection Statement of Inspection		Complex Southern Ridge Subdivision Our Lady of Guadalupe Our Lady of Guadalupe	4/29/2016 12/14/2015 12/14/2015 12/14/2015 12/14/2015	Documents Documents Documents
0000006318 0000006317 0000006316 0000006315	20500 9070 9070 34873 34873	0 1 0 0	Submitted Submitted Submitted Submitted	Statement of Inspection Statement of Inspection Statement of Inspection Statement of Completion		Complex Southern Ridge Subdivision Our Lady of Guadalupe Our Lady of Guadalupe Dollar General - Webster	4/29/2016 12/14/2015 12/14/2015 12/14/2015 12/14/2015 12/14/2015	Documents Documents Documents Documents
0000006318 0000006317 0000006316 0000006315 0000006314 0000006314	20500 9070 9070 34873 34873 2544	0 1 0 0 11	Submitted Submitted Submitted Submitted	Statement of Inspection Statement of Inspection Statement of Inspection Statement of Completion Transfer of Ownership Statement of Completion		Complex Southern Ridge Subdivision Our Lady of Guadalupe Our Lady of Guadalupe Dollar General - Webster Dollar General - Webster Lake Ridge Trust - Boardwalk Expansion US-41 Weir Replacements and Elmira Blvd	4/29/2016 12/14/2015 12/14/2015 12/14/2015 12/14/2015 12/14/2015 8/10/2015	Documents Documents Documents Documents Documents Documents
0000006318 0000006317 0000006316 0000006314 0000004562	20500 9070 9070 34873 34873 2544 19003	0 1 0 0 0 11 24	Submitted Submitted Submitted Submitted Submitted Submitted	Statement of Inspection Statement of Inspection Statement of Inspection Statement of Completion Transfer of Ownership Statement of Completion Statement of Completion		Complex Southern Ridge Subdivision Our Lady of Guadalupe Our Lady of Guadalupe Dollar General - Webster Dollar General - Webster Lake Ridge Trust - Boardwalk Expansion US-41 Weir Replacements and Elmira Blvd Crossing	4/29/2016 12/14/2015 12/14/2015 12/14/2015 12/14/2015 12/14/2015 8/10/2015	Documents Documents Documents Documents Documents Documents
0000006318 0000006317 0000006316 0000006315 0000006314 0000006314	20500 9070 9070 34873 34873 2544	0 1 0 0 11	Submitted Submitted Submitted Submitted Submitted	Statement of Inspection Statement of Inspection Statement of Inspection Statement of Completion Transfer of Ownership Statement of Completion		Complex Southern Ridge Subdivision Our Lady of Guadalupe Our Lady of Guadalupe Dollar General - Webster Dollar General - Webster Lake Ridge Trust - Boardwalk Expansion US-41 Weir Replacements and Elmira Blvd	4/29/2016 12/14/2015 12/14/2015 12/14/2015 12/14/2015 12/14/2015 8/10/2015	Documents Documents Documents Documents Documents Documents
0000006318 0000006317 0000006316 0000006314 0000004562	20500 9070 9070 34873 34873 2544 19003	0 1 0 0 0 11 24	Submitted Submitted Submitted Submitted Submitted Submitted	Statement of Inspection Statement of Inspection Statement of Inspection Statement of Completion Statement of Completion Statement of Completion Statement of Completion		Complex Southern Ridge Subdivision Our Lady of Guadalupe Our Lady of Guadalupe Dollar General - Webster Dollar General - Webster Lake Ridge Trust - Boardwalk Expansion US-41 Weir Replacements and Elmira Blvd Crossing	4/29/2016 12/14/2015 12/14/2015 12/14/2015 12/14/2015 12/14/2015 8/10/2015	Documents Documents Documents Documents Documents Documents
0000006318 0000006317 0000006316 0000006315 0000004561 0000004560 0000003512	20500 9070 9070 34873 34873 2544 19003 2544	0 1 0 0 11 24 9	Submitted Submitted Submitted Submitted Submitted Submitted	Statement of Inspection Statement of Inspection Statement of Inspection Statement of Completion Transfer of Ownership Statement of Completion Statement of Completion Statement of Completion Construction		Complex Southern Ridge Subdivision Our Lady of Guadalupe Our Lady of Guadalupe Dollar General - Webster Dollar General - Webster Lake Ridge Trust - Boardwalk Expansion US-41 Weir Replacements and Elmira Blvd Crossing Lake Ridge Trust - Boardwalk	4/29/2016 12/14/2015 12/14/2015 12/14/2015 12/14/2015 12/14/2015 8/10/2015	Documents Documents Documents Documents Documents Documents Documents Documents Documents

Page 31 of 34	ERP eCompliance External User's Guide		011/23/2016
	Document ID v2.1		

This process can be repeated numerous times to generate multiple manifest documents for multiple professionals to sign and seal.

MANIFEST ONLINE UPLOAD

1. Once the Manifest has been signed and sealed, access the Manifest through 'New eCompliance' or 'View eCompliance' and click on 'Send Manifest to District' button.

Print	C	Send Manifest to District Close
Environmen		r Florida Water Management District
Environmental F	Resource Peri	nitting Engineer Electronic Signature File
Permit.Rev eCompliance Confirma ERP Application Identi Project Name Transaction Date		5994.43 0000010060 15339 The Villages of Sumter - Units 18, 20, 21 Wednesday, November 23, 2016
Professional Engineer		Eryn Worthington
Professional License N	umber	123456
The following document	s have been submitte	d to the Southwest Florida Water Management District
1. Title Description Key	Statement of Comp	neck for on daily basis letion 28EF9E4B833C466259175C
		Signature Date Professional Seal
		For online submittals, please submit the manifest to the District via online upload or US postal mail to: Southwest Florida Water Management District Regulation Division 7601 US Highway 301 Tampa, FL 33637-6759

Page 32 of 34	ERP eCompliance External User's Guide		011/23/2016
Document ID v2.1			

2. Click on 'Choose File' and locate the Manifest document on your personal computer.



The title of the Manifest document will display next to the 'Choose File' button.

3. Click on 'Submit to District' button to submit the Manifest.

Southwist Roada Water Management District	
ad Signed and Sealed Manifest to District	
Rule 6464-2-23.003 'Procedures for Signing and Sealing Electronically Transmitted Plans, Specifications, Reports or Other Documents' for details on mitting a signed manifest to the District. (click on the below link to view the details of this rule)	
k here for details of this rule	
upload a file, select the document you are uploading. Click the Browse button to locate the file on your computer, then click Open. The file name will display to the Browse batton. To submit the document to the District select "Add Document".	
noose File. Lint of queues to cher on daily basis pdf	
anni to District.)	
BACK	
outhwest Florida Water Management District Headquarters 179 Broad Street, Brooksville, FL 34604-6599 (Conde map)	🔹 email uz 🗯
deplane: 332-734-3436 or 2-800-423-4476 (FL cult) wit. 3678	 email.our WMIS help.det

Page 33 of 34	ERP eCompliance External User's Guide		011/23/2016
	Document ID v2.1		

A confirmation page of your submittal will display.

SOUTHWEST FLORIDA WATER MANAGEMENT DISTRICT	
Environmental Resource Permit System	
Weining Stor Applications Ware Applications Store Compliance Ware Compliance True Account Preview Applications Endor	Logout
Your eCompliance submission has been received. Your confirmation number is 0000010051 and it was submitted for Permit 5994 Revision 43.	
If you have any questions about our ePermitting services or your submission please contact us by email at <u>WMISHelpDesk@wwtermatters.org</u> .	
At SWFWMD, we've made a commitment to service. If we're not living up to your expectations, we hope you will let us know.	
Sincerely, SWEVMID Permitting Online Services	
Southwest Florida Water Management District Headquarters 23% Eroad Street, Rookerlik, FL 346046869 (Ecode mag)	• email as 🚥
Telephaner 332-734-9449 er 1-800-423-4476 (FL-uub) ett. 3678	• email our WMIS help deak ==

Page 34 of 34	ERP eCompliance External User's Guide		011/23/2016
	Document ID v2.1		