

#### Hi!

I am Ripply. I will help you learn about saving water. If we use less water today, we can have more for tomorrow.

We will read stories. We will play games and color. Everything will be about using less water.

Let's begin saving water now!

## Water Wows!

Some families use as much water outdoors as they do indoors. That is a lot of water!



Southwest Florida Water Management District


WaterMatters.org • 1-800-423-1476







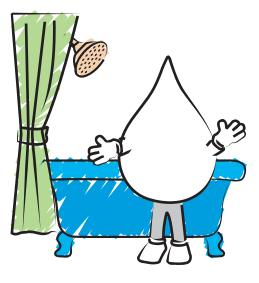
Ripply can quickly change his mood. When people save water, Ripply becomes very happy. When people waste water, Ripply becomes very sad. Color each picture of Ripply to show how he feels about the following activities.

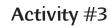


Activity #1

When the sidewalks in front of our house become dirty, we use a hose to clean them off. It is much faster than using a broom.

Activity #2 Everyone in our family takes short showers instead of baths. We even turn the water off while we soap up!





We run only full loads of clothing in our washing machine. We run only a full dishwasher too.





# How to play:

- Pass out enough pennies so that each player has five pennies.
- Players will take turns tossing coins onto the game board and saying something important about water.
- Each person should say something about water BEFORE tossing a penny.
- 4. Points are scored when your penny lands in one of the three marked areas.
  - Keep taking turns until all the coins have been tossed.
- The player who has the most points is the WINNER!



There are many ways to save water indoors and outdoors. Read each water-saving activity below. Then decide where water is being saved. Color the correct water droplet or droplets for each activity.





Our garden hose always has a nozzle on it.



We place litter in a trash can rather than in the toilet.





We turn the water off while brushing our teeth.

For our garden we choose plants that don't need a lot of water.

Now make up two water-saving activities of your own. Ask a classmate to tell whether water is being saved indoors or outdoors, or maybe even both places!



Here is your chance to show Ripply how much you care about water. Make a Ripply bookmark. It's fun!



ave

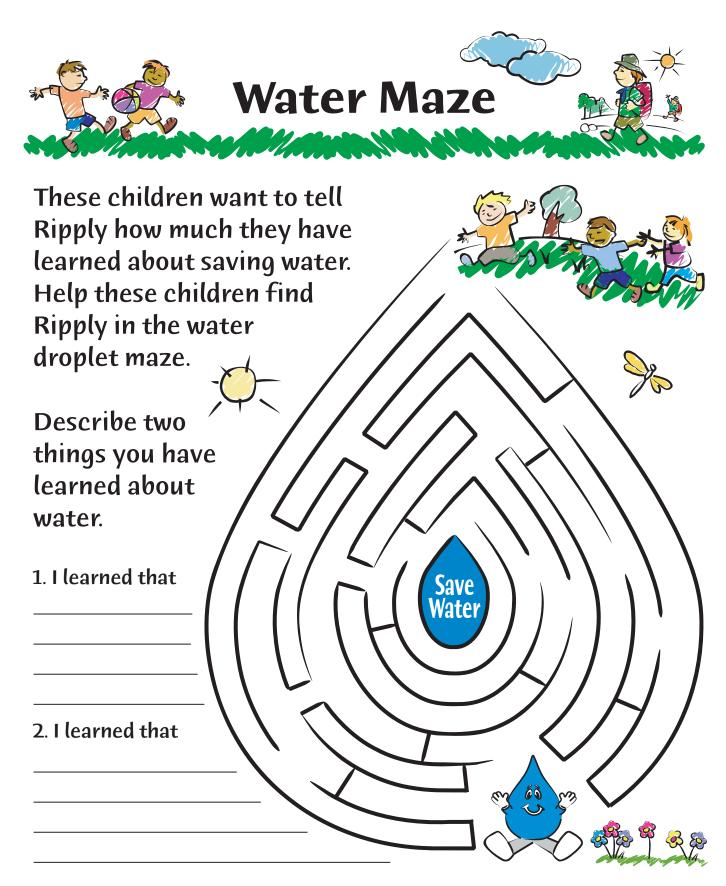
### Materials:

- paper
  - scissors
- crayons • glue
- pen or pencil

### **Directions**:

- Cut out a long rectangle. This will be the bottom part of your bookmark.
- 2. Cut out a water droplet like the one in the picture above.
- 3. Glue the water droplet onto the rectangle.
- 4. Write a message about saving or caring for water on the rectangle.
- 5. Color the bookmark.
- 6. Now you are ready to find a book about water and read it!

What was your message about saving water?





COM rev 12-2012

The Southwest Florida Water Management District (District) does not discriminate on the basis of disability. This nondiscrimination policy involves every aspect of the District's functions, including access to and participation in the District's programs and activities. Anyone requiring reasonable accommodation as provided for in the Americans with Disabilities Act should contact the District's Human Resources Bureau Chief, 2379 Broad St., Brooksville, FL 34604-6899; telephone (352) 796-7211 or 1-800-423-1476 (FL only), ext. 4702; TDD 1-800-231-6103 (FL only); or email ADACoordinator@WaterMatters.org.

WATERMATTERS.ORG • 1-800-423-1476